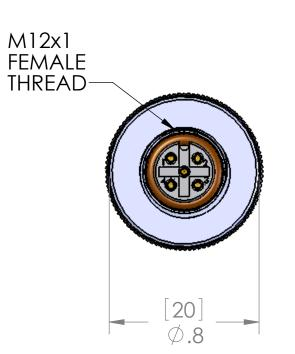
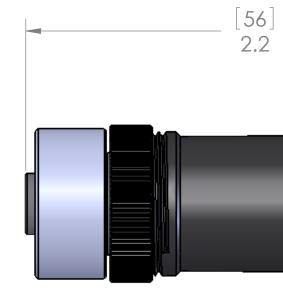
8	7	6	5	÷	4		3	2	I	1
						REVISIONS				
						REV.	DESC	RIPTION	DATE	APPROVED
						А	REDRAV	VN IN SW	8/9/2005	
						В	UL & SPEC	CHANGES	11/10/2014	JJH





All connections made via Screw Terminals.

PROPRIETARY AND CONFIDENTIAL THE INFORMATION CONTAINED IN THIS DRAWING IS THE SOLE PROPERTY OF MENCOM CORPORATION. ANY REPRODUCTION IN PART OR AS A WHOLE WITHOUT THE WRITTEN PERMISSION OF MENCOM CORPORATION IS PROHIBITED.		UNLESS OTHERWISE SPECIFIED:	_	NAME	MENCOM CORPORATION			
		DIMENSIONS ARE IN INCHES AND [MM]	DRAWN	BEM				
			CHECKED					
			ENG APPR.					
			MFG APPR.					
		_	Q.A.					
		MATERIAL	COMMENTS:		SIZE DWG. NO.		REV	
		FINISH			BMD	C-5FP-FW07	' B	
		DO NOT SCALE DRAWING			SCALE: 2:1 WE	EIGHT:	SHEET 1 OF 1	
5	4	3			2		1	

POLYAMIDE			
NICKEL PLATED ZINC			
GOLD PLATED COPPER ALLOY			
NBR			
NBR & FPM			
18-24AWG [1.0 - 0.25sqmm]			
0.118 - 0.255 [3.0 - 6.5mm]			
SCREW TERMINALS			
125V			
4A			
IP67			
STATIC: -40°C - +100°C			
DYNAMIC: -20°C -+100°C			

A

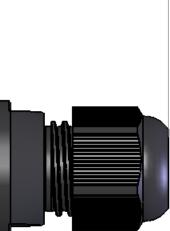
D

С

В

APPROVALS:	
US:	UL LISTED
CANADA:	C-UL LISTED
8	7

6



В

С

D